

POLLINATOR PARTNERSHIP


and

NAPPC



PLANTS FOR

POLLINATORS



A REGIONAL GUIDE FOR FARMERS, LAND MANAGERS, AND GARDENERS IN THE

EASTERN BROADLEAF FOREST CONTINENTAL

INCLUDING THE STATES OF: ILLINOIS, INDIANA, KENTUCKY, TENNESSEE

PROVINCE

AND PARTS OF: ALABAMA, ARKANSAS, IOWA, MICHIGAN, MINNESOTA, MISSOURI, NEW YORK, OHIO, OKLAHOMA, PENNSYLVANIA, WISCONSIN

TABLE OF CONTENTS

WHY SUPPORT POLLINATORS?	4
GETTING STARTED	5
EASTERN BROADLEAF FOREST	6
MEET THE POLLINATORS	8
PLANT TRAITS	10
DEVELOPING PLANTINGS	12
FARMS	13
PUBLIC LANDS	14
HOME LANDSCAPES	15
BLOOM PERIODS	16
PLANTS THAT ATTRACT POLLINATORS	18
HABITAT HINTS	20
CHECKLIST	22
RESOURCES AND FEEDBACK	23

This is one of several guides for different regions in the United States. We welcome your feedback to assist us in making the future guides useful. Please contact us at feedback@pollinator.org

Cover barn photo by Tim Dunne

SELECTING PLANTS FOR POLLINATORS

A REGIONAL GUIDE FOR FARMERS, LAND MANAGERS, AND GARDENERS

IN THE

ECOLOGICAL REGION OF THE

EASTERN BROADLEAF FOREST

CONTINENTAL PROVINCE

INCLUDING THE STATES OF: ILLINOIS, INDIANA, KENTUCKY, TENNESSEE

AND PARTS OF:

ALABAMA, ARKANSAS, IOWA, MICHIGAN, MINNESOTA, MISSOURI, NEW YORK, OHIO, OKLAHOMA, PENNSYLVANIA, WISCONSIN

A NAPPC AND POLLINATOR PARTNERSHIP[™] PUBLICATION

This guide was funded by the National Fish and Wildlife Foundation, the C.S. Fund, the Plant Conservation Alliance, the U.S. Forest Service, and the Bureau of Land Management with oversight by the Pollinator Partnership[™] (www.pollinator.org), in support of the North American Pollinator Protection Campaign (NAPPC–www.nappc.org).



WHY SUPPORT POLLINATORS?

IN THEIR 1996 BOOK, THE FORGOTTEN POLLINATORS, Buchmann and Nabhan estimated that animal pollinators are needed for the reproduction of 90% of flowering plants and one third of human food crops. Each of us depends on these industrious pollinators in a practical way to provide us with the wide range of foods we eat. In addition, pollinators are part of the intricate web that supports the biological diversity in natural ecosystems that helps sustain our quality of life.

Abundant and healthy populations of pollinators can improve fruit set and quality, and increase fruit size. In farming situations this increases production per acre. In the wild, biodiversity increases and wildlife food sources increase.

Alfalfa, melons, soybeans, and tomatoes are some of the crops raised in the Eastern Broadleaf Forest that rely on honey bees and native bees for pollination. Domestic honey bees pollinate approximately \$10 billion worth of crops in the U.S. each year.

Unfortunately, the numbers of both native pollinators and domesticated bee populations are declining. They are threatened by habitat loss, disease, and the excessive and inappropriate use of pesticides. The loss of commercial bees to Colony Collapse Disorder (CCD) has highlighted how severe the issues of proper hive management are to reduce stresses caused by disease, pesticide use, insufficient nutrition, and transportation practices. Currently, the pollination services that the commercial beekeeping industry provides are receiving much needed research and conservation resources. The efforts to understand the threats to commercial bees should help us understand other pollinators and their roles in the environment as well.

It is imperative that we take immediate steps to help pollinator populations thrive. The beauty of the situation is that by supporting pollinators' need for habitat, we support our own needs for food and support diversity in the natural world.

Thank you for taking time to consult this guide. By adding plants to your landscape that provide food and shelter for pollinators throughout their active seasons and by adopting pollinator friendly landscape practices, you can make a difference to both the pollinators and the people that rely on them.

Jamie Davies Alams

Laurie Davies Adams Executive Director Pollinator Partnership

"FARMING FEEDS THE WORLD, AND WE MUST REMEMBER THAT POLLINATORS ARE A CRITICAL LINK IN OUR FOOD SYSTEMS."

> -- PAUL GROWALD, CO-FOUNDER, POLLINATOR PARTNERSHIP

GETTING STARTED

THIS REGIONAL GUIDE IS just one in a series of plant selection tools designed to provide information on how individuals can influence pollinator populations through choices they make when they farm a plot of ground, manage large tracts of public land, or plant a garden. Each of us can have a positive impact by providing the essential habitat requirements for pollinators including food, water, shelter, and enough space to allow pollinators to raise their young.

Pollinators travel through the landscape without regard to property ownership or state boundaries. We've chosen to use R.G. Bailey's classification system to identify the geographic focus of this guide and to underscore the connections between climate and vegetation types that affect the diversity of pollinators in the environment.

Bailey's Ecoregions of the United States, developed by the United States Forest Service, is a system created as a management tool and is used to predict responses to land management practices throughout large areas. This guide addresses pollinator-friendly land management practices in what is known as the Eastern Broadleaf Forest, Continental Province.

Portions of fifteen states make up the 270,000 square miles of this province with elevations ranging from 80 to 1,650 feet. The varied topography primarily includes areas of lo rolling hills, dissected plateaus, and basins found in Tennessee and Kentucky, but also includes areas that are nearly flat. Average annual temperatures vary considerably from south (65°F) to north (40°F).

This province is characterized by broadleaf deciduous forest, and sets itself apart as the only province with an abundance of both oak and hickory trees. Northern parts of the oak-hickory forest, from central Minnesota south through Wisconsin and northeastern Iowa, include maple, beech, and basswood. This forest is medium-tall to tall and ranges from savannah-like in the north, to eastern Oklahoma to Minnesota, where it gradually becomes prairie. Dominant trees include white oak, red oak, black oak, bitternut hickory, and shagbark hickory, with generally a well-developed understory.

This province has been subject to intense timber harvesting and farming practices for the past thousand years, particularly during the mid-nineteenth century. Much of the original vegetation no longer remains, which has in turn diminished the original abundance of pollinators

Long before there were homes and farms in this area, the original, natural vegetation provided continuous cover and adjacent feeding opportunities for wildlife, including pollinators. In choosing plants, aim to create habitat for pollinators that allow adequate food, shelter, and water sources. Most pollinators have very small home ranges. You can make a difference by understanding the vegetation patterns on the farm, forest, or neighbor's yard adjacent to you and by making planting choices that support the pollinators' need for food and shelter as they move through the landscape.

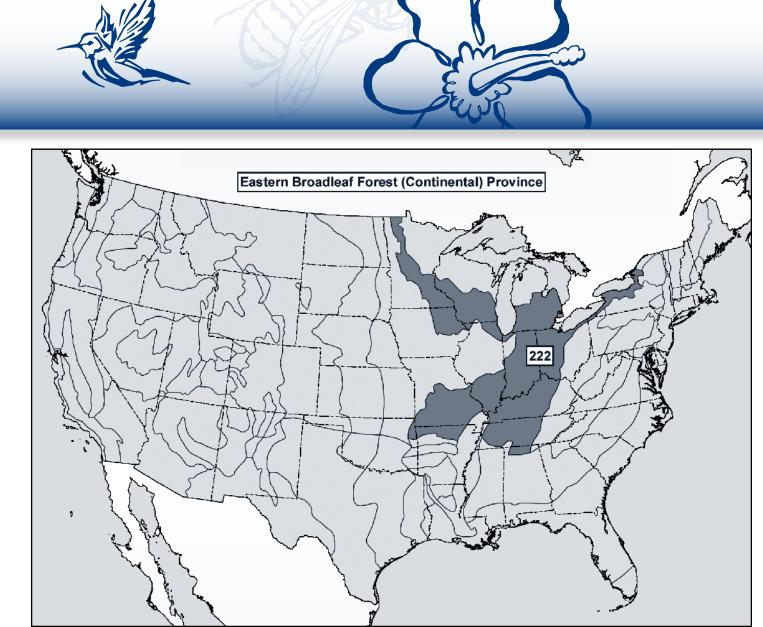
UNDERSTANDING FOR THE EASTERN BROADLEAF FOREST, CONTINENTAL PROVINCE



- This region is designated number 222 in the Baileys' Ecosystem Provinces. To see a map of the provinces go to: www.fs.fed.us/colorimagemap/ecoreg1_provinces.html
- X Not sure about which bioregion you live or work in? Go to www.pollinator.org and click on Ecoregion Locator for help.
- ₩ 270,000 square miles within 15 states.
- X Low rolling hills, dissected plateaus, and basins, or nearly flat in parts.
- **ﷺ** Elevations ranging from 80 to 1,650 feet.
- X Average annual temperature ranges from 40°F in the north to 65°F in the south.
- X Average year round precipitation between 20-50 inches.
- 🕷 USDA Hardiness Zones 2b-7bc.

CHARACTERISTICS

- X Dominated by broadleaf deciduous forest, primarily oak and hickory, both found in abundance.
- Well-developed understory, often with flowering dogwood, sassafras, and hophornbeam.
- X Distinct shrub layer, with some evergreens.
- **%** Many wildflower species.



The Eastern Broadleaf Forest, **Continental Province includes:** Illinois Indiana Kentucky Tennessee and parts of: Alabama Arkansas Iowa Michigan Minnesota Missouri New York Ohio Oklahoma Pennsylvania Wisconsin

"ADDING NATIVE PLANTINGS IN RIPARIAN AREAS TO IMPROVE POLLINATOR HABITAT MAKES SENSE IN ADVANCING OUR FAMILY FARM'S CONSERVATION AND ECONOMIC OBJECTIVES, ENHANCING BENEFICIAL WILDLIFE AND IMPROVING POLLINATION IN OUR ORCHARD ""AND GARDEN.

--LEE MCDANIEL, FARMER AND PRESIDENT, NATIONAL ASSOCIATION OF CONSERVATION DISTRICTS

MEET THE POLLINATORS



Ruby-throated Hummingbird, a species frequently seen in the Eastern Broadleaf Forest.

Eastern Tiger Swallowtail on Ironweed in Ohio.



WHO ARE THE **POLLINATORS?**

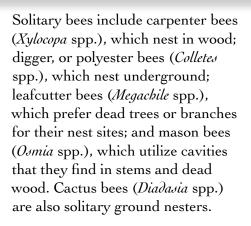
BEES

Bees are the best documented pollinators in the natural and agricultural landscapes of the Eastern Broadleaf Forest. A wide range of crops including alfalfa, melons, soybeans, and tomatoes are just a few plants that benefit from bee pollinators.

Most of us are familiar with the colonies of honey bees that have been the workhorses of agricultural pollination for years in the United States. They were imported from Europe almost 400 years ago.

There are nearly 4000 species of native ground and twig nesting bees in the U.S. Some form colonies while others live and work a solitary life. Native bees currently pollinate many crops and can be encouraged to do more to support agricultural endeavors if their needs for nesting habitat are met and if suitable sources of nectar, pollen, and water are provided. Bees have tongues of varying lengths that help determine which flowers they can obtain nectar and pollen from.

The bumble bee (Bombus spp.) forms small colonies, usually underground. They are generalists, feeding on a wide range of plant material from February to November and are important pollinators of tomatoes. The sweat bee (family *Halictidae*) nests underground. Various species are solitary while others form loose colonies.



BUTTERFLIES

Gardeners have been attracting butterflies to their gardens for some time. These insects tend to be eye-catching, as are the flowers that attract them. Position flowering plants where they have full sun and are protected from the wind. Also, you will need to provide open areas (e.g. bare earth, large stones) where butterflies may bask, and moist soil from which they may get needed minerals. By providing a safe place to eat and nest, gardeners can also support the pollination role that butterflies play in the landscape. It might mean accepting slight damage to the plants, known as host plants, that provide food for the larval stage of the butterfly.

A diverse group of butterflies are present in garden areas and woodland edges that provide bright flowers, water sources, and specific host plants. Numerous trees, shrubs, and herbaceous plants support butterfly populations.

Butterflies are in the Order Lepidoptera. Some of the species in the Eastern Broadleaf Forest are



Brush-footed, Gossamer-winged, Swallowtail, Parnassian, Skipper, White, Sulphur and Milkweed butterflies. They usually look for flowers that provide a good landing platform.

Wet mud areas provide butterflies with both the moisture and minerals they need to stay healthy. Butterflies eat rotten fruit and even dung, so don't clean up all the messes in your garden!

MOTHS

Moths are most easily distinguished from butterflies by their antennae. Butterfly antennae are simple with a swelling at the end. Moth antennae differ from simple to featherlike, but never have a swelling at the tip. In addition, butterflies typically are active during the day; moths at night. Butterfly bodies are not very hairy, while moth bodies are quite hairy and more stout.

Moths, generally less colorful than butterflies, also play a role in pollination. They are attracted to flowers that are strongly sweet smelling, open in late afternoon or night, and are typically white or pale colored.

BEETLES

Over 30,000 species of beetles are found in the United States and many of them can be found on flower heads. Gardeners have yet to intentionally draw beetles to their gardens, possibly because beetle watching isn't as inspiring as butterfly or bird watching. Yet beetles do play a role in pollination. Some have a bad reputation because they can leave a mess behind, damaging plant parts that they eat. Beetles are not as efficient as some pollinators. They wander between different species, often dropping pollen as they go.

Beetle pollinated plants tend to be large, strong scented flowers with their sexual organs exposed. They are known to pollinate Magnolia, sweetshrub (*Calycanthus*), paw paws, and yellow pond lilies.

FLIES

It may be hard to imagine why one would want to attract flies to the garden. However, like beetles, the number of fly species and the fact that flies are generalist pollinators (visit many species of plants), should encourage us all to leave those flies alone and let them do their job as pollinators.

Recent research indicates that flies primarily pollinate small flowers that bloom under shade and in seasonally moist habitats. The National Research Council's *Status* of Pollinators in North America study states that flies are economically important as pollinators for a range of annual and bulbous ornamental flowers.

Plants pollinated by the fly include the American pawpaw (*Asimina triloba*), dead horse arum (*Helicodiceros muscivorus*), skunk cabbage (*Symplocarpus foetidus*), goldenrod (*Solidago* spp.), and members of the carrot family like Queen Anne's lace (*Daucus carota*).

BIRDS

Hummingbirds are the primary birds which play a role in pollination in North America. Their long beaks and tongues draw nectar from tubular flowers. Pollen is carried on both the beaks and feathers of different hummingbirds. The regions closer to the tropics, with warmer climates, boast the largest number of hummingbird species and the greatest number of native plants to support the bird's need for food. White-winged doves (Zenaida asiatica) are also pollinators of the saguaro cactus (Carnegeia gigantea) in the south central United States.

Bright colored tubular flowers attract hummingbirds to gardens throughout the United States. Hummingbirds can see the color red; bees cannot. Many tropical flowers, grown as annuals in the Eastern Broadleaf Forest, along with native woodland edge plants, attract hummingbirds.

BATS

Though bats in the Eastern Broadleaf Forest are not pollinators, bats play an important role in pollination in the southwest where they feed on agave and cactus. The long-nosed bats' head shape and long tongue allows it to delve into flower blossoms and extract both pollen and nectar.



PLANT TRAITS

WHICH FLOWERS DO THE POLLINATORS PREFER?

NOT ALL POLLINATORS ARE found in each North American province, and some are more important in different parts of the United States. Use this page as a resource to understand the plants and pollinators where you live.

Plants can be grouped together based on the similar characteristics of their flowers. These floral characteristics can be useful to predict the type of pollination method or animal that is most effective for that group of plants. This association between floral characteristics and pollination method is called a pollination syndrome.

The interactions of animal pollinators and plants have influenced the evolution of both groups of organisms. A mutualistic relationship between the pollinator and the plant species helps the pollinator find necessary pollen and nectar sources and helps the plant reproduce by ensuring that pollen is carried from one flower to another.

Plant					
Trait	Bats	Bees	Beetles		
Color	Dull white, green or purple	Bright white, yellow, blue, or UV	Dull white or green		
Nectar guides	Absent	Present	Absent		
Odor	Strong musty; emitted at night	Fresh, mild, pleasant	None to strongly fruity or fetid		
Nectar	Abundant; somewhat hidden	Usually present	Sometimes present; not hidden		
Pollen	Ample	Limited; often sticky and scented	Ample		
Flower Shape	Regular; bowl shaped – closed during day	Shallow; have landing platform; tubular	Large bowl-like, Magnolia		

This chart and more information on pollinator syndromes can be found at:



AND THE POLLINATORS THEY ATTRACT

Pollinator

Birds	Butterflies	Flies	Moths	Wind
Scarlet, orange, red or white	Bright, including red and purple	Pale and dull to dark brown or purple; flecked with translucent patches	Pale and dull red, purple, pink or white	Dull green, brown, or colorless; petals absent or reduced
Absent	Present	Absent	Absent	Absent
None	Faint but fresh	Putrid	Strong sweet; emitted at night	None
Ample; deeply hidden	Ample; deeply hidden	Usually absent	Ample; deeply hidden	None
Modest	Limited	Modest in amount	Limited	Abundant; small, smooth, and not sticky
Large funnel Narrow tube wit like; cups, strong spur; wide perch support landing pad		Shallow; funnel like or complex and trap-like	Regular; tubular without a lip	Regular; small and stigmas exerted

http://www.fs.fed.us/wildflowers/pollinators/syndromes.shtml

DEVELOPING LANDSCAPE PLANTINGS THAT PROVIDE POLLINATOR HABITAT

WHETHER YOU ARE A FARMER of many acres, land manager of a large tract of land, or a gardener with a small lot, you can increase the number of pollinators in your area by making conscious choices to include plants that provide essential habitat for bees, butterflies, moths, beetles, hummingbirds and other pollinators.

FOOD:

Flowers provide nectar (high in sugar and necessary amino acids) and pollen (high in protein) to pollinators.

Fermenting fallen fruits also provide food for bees, beetles and butterflies. Specific plants, known as host plants, are eaten by the larvae of pollinators such as butterflies.

• Plant in groups to increase pollination efficiency. If a pollinator can visit the same type of flower over and over, it doesn't have to relearn how to enter the flower and can transfer pollen to the same species, instead of squandering the pollen on unreceptive flowers.

• Plant with bloom season in mind, providing food from early spring to late fall. (see Bloom Periods pp.16-17)

- Plant a diversity of plants to support a variety of pollinators. Flowers of different color, fragrance, and season of bloom on plants of different heights will attract different pollinator species and provide pollen and nectar throughout the seasons.
- Many herbs and annuals, although

not native, are very good for pollinators. Mint, oregano, garlic, chives, parsley and lavender are just a few herbs that can be planted. Old fashioned zinnias, cosmos, and single sunflowers support bees and butterflies.

• Recognize weeds that might be a good source of food. For example, dandelions provide nectar in the early spring before other flowers open. Plantain is alternate host for the Baltimore Checkerspot.

• Learn and utilize Integrated Pest Management (IPM) practices to address pest concerns. Minimize or eliminate the use of pesticides.

SHELTER:

Pollinators need protection from severe weather and from predators as well as sites for nesting and roosting.

• Incorporate different canopy layers in the landscape by planting trees, shrubs, and different-sized perennial plants.

• Leave dead snags for nesting sites of bees, and other dead plants and leaf litter for shelter.

• Build bee boxes to encourage solitary, non-aggressive bees to nest on your property.

• Leave some areas of soil uncovered to provide ground nesting insects easy access to underground tunnels.

• Group plantings so that pollinators can move safely through the landscape protected from predators.

• Include plants that are needed

by butterflies during their larval development.

WATER:

A clean, reliable source of water is essential to pollinators.

- Natural and human-made water features such as running water, pools, ponds, and small containers of water provide drinking and bathing opportunities for pollinators.
- Ensure the water sources have a shallow or sloping side so the pollinators can easily approach the water without drowning.

Your current landscape probably includes many of these elements. Observe wildlife activity in your farm fields, woodlands, and gardens to determine what actions you can take to encourage other pollinators to feed and nest. Evaluate the placement of individual plants and water sources and use your knowledge of specific pollinator needs to guide your choice and placement of additional plants and other habitat elements. Minor changes by many individuals can positively impact the pollinator populations in your area. Watch for - and enjoy - the changes in your landscape!

• CAUTION: Remember that pesticides are largely toxic to pollinators. Extreme caution is warranted if you choose to use any pesticide. Strategically apply pesticides only for problematic target species.



Soybean, alfalfa, melons, apples, and tomatoes are a few of the food crops in the Eastern Broadleaf Forest that will benefit from strong native bee populations that boost pollination efficiency. Incorporate different plants throughout the farm that provide food for native populations when targeted crops are not in flower.

Farmers have many opportunities to incorporate pollinator-friendly land management practices on their land which will benefit the farmer in achieving his or her production goals:

- Manage the use of pesticides to reduce the impact on native pollinators. Spray when bees aren't active (just after dawn) and choose targeted ingredients.
- Carefully consider the use of herbicides. Perhaps the targeted

weeds can provide needed food for pollinators.

- Minimize tillage to protect ground nesting pollinators.
- Ensure water sources are scattered throughout the landscape.
- Choose a variety of native plants to act as windbreaks, riparian buffers, and field borders throughout the farm.
- Plant unused areas of the farm with temporary cover crops that can provide food or with a variety of trees, shrubs, and flowers that provide both food and shelter for pollinators.
- Check with your local Natural Resources Conservation Service (NRCS) office to see what technical and financial support might be available to assist you in your effort to provide nectar, pollen, and larval food sources for pollinators on your farm.



"FOOD SUPPLIES FOR

BEES ARE CRITICAL

TO MAINTAINING

STRONG HIVES

FOR ALMOND

POLLINATION

THE FOLLOWING


WINTER."

-- DAN CUMMINGS, CHICO, CALIFORNIA ALMOND GROWER.

PUBLIC LANDS

" FROM **HUMMINGBIRDS** TO BEETLES. TO **BUTTERFLIES**, **NATURE'S POLLINATORS HELP KEEP MIDEWIN'S TALLGRASS PRAIRIE** RESTORATIONS **FULL OF DIVERSE** FLOWERING **PLANTS. INSECT** MONITORING **PROVIDES A KEY** MEASURE OF OUR SUCCESS.

-- LOGAN LEE PRAIRIE SUPERVISOR, MIDEWIN NATIONAL TALLGRASS PRAIRIE



Public lands are maintained for specific reasons ranging from high impact recreation to conservation. In the Eastern Broadleaf Forest. forests have been cut to allow for roads, buildings, open lawn areas, boat ramps, and vistas. Less disturbed natural areas can be augmented with plantings of native plant species. Existing plantings around buildings and parking areas should be evaluated to determine if pollinator-friendly plants can be substituted or added to attract and support pollinators. Public land managers have a unique opportunity to use their plantings as an education tool to help others understand the importance of pollinators in the environment through signs, brochures, and public programs.

In an effort to increase populations of pollinators the land manager can:

- Inventory and become
- knowledgeable of local pollinators.
- Provide connectivity between vegetation areas by creating corridors of perennials, shrubs, and trees that provide pollinators shelter and food as they move through the landscape.
- Maintain a minimum of lawn areas that support recreational needs.
- Restrict the use of pesticides and herbicides.
- Provide water sources in large open areas.
- Maintain natural meadows and openings that provide habitats for sun-loving wildflowers and grasses.
- Remove invasive species and encroaching shrubs and trees.

HOME LANDSCAPES



"A GARDEN IS ONLY AS RICH AND BEAUTIFUL AS THE INTEGRAL HEALTH OF THE SYSTEM; POLLINATORS ARE ESSENTIAL TO THE SYSTEM - MAKE YOUR HOME THEIR HOME."

-- DERRY MACBRIDE NATIONAL AFFAIRS AND LEGISLATION CHAIRWOMAN, GARDEN CLUB OF AMERICA Gardeners have a wide array of plants to use in their gardens. Native plants, plants introduced from years of plant exploration from around the world, and plants developed by professional and amateur breeders can be found in garden centers, in catalogs, and on web-sites. Use your knowledge of pollinator needs to guide your choices.

- Choose a variety of plants that will provide nectar and pollen throughout the growing season.
- Resist the urge to have a totally manicured lawn and garden. Leave bare ground for ground nesting bees. Leave areas of dead wood and leaf litter for other insects.
- Strive to eliminate the use of all pesticides.

• Find local resources to help you in your efforts. Contact your local county extension agent or native plant society. Visit your regional botanic gardens and arboreta.



The scale of your plantings will vary but it is important to remember that you are trying to provide connectivity to the landscape adjacent to your property. Don't just look within your property boundaries. If your neighbor's property provides an essential element, such as water, which can be utilized by pollinators visiting your land, you may be able to devote more space to habitat elements that are missing nearby. It is best to use native plants which have evolved to support the needs of specific native pollinators. Some pollinators, however, are generalists and visit many different plants, both native and non-native. Be sure that any non-native plants you choose to use are not invasive. Remember that specialized cultivars sometimes aren't used by pollinators. Flowers that have been drastically altered, such as those that are double or a completely different color than the wild species, often prevent pollinators from finding and feeding on the flowers. In addition, some altered plants don't contain the same nectar and pollen resources that attract pollinators to the wild types.

• CAUTION: Take time to evaluate the source of your plant material. You want to ensure you get plants that are healthy and correctly identified. Your local native plant society can help you make informed decisions when searching for plants.

BLOOM PERIODS

FOR THE EASTERN BROADLEAF FOREST, CONTINENTAL PROVINCE

The following chart lists plants and the time they are in bloom throughout the growing seasons. Choose a variety of flower colors and make sure something is blooming at all times! Note for all charts: When more than one species of the same genus is useful, the genus name is followed by "spp."

Botanical Name	Common Name	March	April	May	June	July	Aug	Sept	Oct
Trees & Shrubs									
Acer spp.	Maples	red, greenish yellow	red, greenish yellow						
Amelanchier spp.	service berry	white	white						
Aronia melanocarpa	black chokeberry			white	white				
Catalpa speciosa	northern catalpa			white	white	white			
Cercis canadensis	eastern redbud		pink to lavender	pink to lavender					
Cornus spp.	dogwood			white	white	white			
Lindera benzoin	spicebush	yellow green	yellow green	yellow green					
Physocarpus opulifolius	eastern ninebark			white	white	white			
Prunus pensylvanica	black cherry			white	white				
Rhus spp.	sumacs			yellow green	yellow green	yellow green	yellow green	yellow green	
Salix spp.	willows	yellow green	yellow green	yellow green	yellow green				
Sambucus spp.	elderberry			white	white	white			
Sassafras albidum	sassafras	yellow green	yellow green	yellow green	yellow green				
Tilia americana	basswood		yellow white	yellow white	yellow white				
Vaccinium spp.	blueberry		white to pink	white to pink	white to pink	white to pink			
Viburnum spp.	viburnum		white	white	white	white			
		Per	ennial F	lowers					
Aquilegia canadensis	red columbine		red with yellow	red with yellow	red with yellow				
Erigeron spp.	daisy fleabanes			white, yellow	white, yellow	white, yellow	white, yellow	white, yellow	
Erythronium americanum	trout lily		yellow	yellow	yellow				
Eupatorium spp.	joe-pye-weed						pink to lavender	pink to lavender	pink to lavender
Gentiana spp.	gentians						blue, violet	blue, violet	blue, violet
Helianthus spp.	sunflowers					yellow	yellow	yellow	yellow
Sanguinaria canadensis	bloodroot		white	white	white				

Botanical Name	Common Name	March	April	May	June	July	Aug	Sept	Oct
Viola spp.	violets		white, blue, yellow	white, blue, yellow	white, blue, yellow	white, blue, yellow			
		Perenni	al Flow	ers contir	nued				
Coreopsis spp.	tickseed			yellow	yellow	yellow	red, blue, yellow	red, blue	red blue
Iris spp.	iris			blue, yellow, white	blue, yellow, white	blue, yellow, white			
Lobellia spp.	lobelia						white, blue, yellow	white, blue, yellow	white, blue, yellow
Monarda spp.	beebalm			red, lavender, pinkish blue	red, lavender, pinkish blue	red, lavender, pinkish blue			
Packera spp.	ragworts			yellow	yellow	yellow			
Penstemon spp.	beardtongue			white, light violet	white, light violet	white, light violet			
Phlox spp.	phlox		white, light blue, pink	white, light blue, pink	white, light blue, pink	white, light blue, pink			
Rudbeckia spp.	black-eyed Susans				yellow, brown	yellow, brown	yellow, brown	yellow, brown	
Solidago spp.	goldenrods				yellow	yellow	yellow	yellow	yellow
Symphyotrichum spp.	aster			purple	purple	purple	purple		_
Tradescantia virginiana	spiderworts			violet, purple	violet, purple	violet, purple			
Trillium spp.	trillium			purple, white, greenish white, dark red	purple, white, greenish white, dark red	purple, white, greenish white, dark red			
			Vine	S					
Campsis radicans	trumpet creeper				orange- red	orange- red	orange- red	orange- red	orange- red
Clematis virginiana	virgin's bower						white	white	
Lonicera sempervirens	trumpet honeysuckle				orange- red, red	orange- red, red	orange- red, red		
Parthenocissus quinquefolia	Virginia creeper			greenish white	greenish white				
Vitis spp.	grapes			greenish yellow	greenish yellow				

PLANTS THAT ATTRACT POLLINATORS

The following chart lists plants that attract pollinators. It is not exhaustive, but provides guidance on where to start. Annuals, herbs, weeds, and cover crops provide food and shelter for pollinators, too.

Botanical Name	Common Name	Color	Height	Flower Season	Sun	Soil	Visitation by Pollinators	lso a host plant. See pgs 20-21			
Trees & Shrubs											
Acer spp.	Maples	red, greenish yellow	40-70'	0' Mar-Apr sun to partial dry to wet bees		x					
Amelanchier spp.	service berry	white	6-40'	Mar-Apr	sun to partial shade	moist, well drained	bees, flies	х			
Aronia melanocarpa	black chokeberry	white	6-7′	May-June	sun to partial sun	dry to moist	bees, beetles, flies	Х			
Catalpa speciosa	northern catalpa	white	60-80'	May-July	sun to partial shade	moist, well drained	bees, moths	х			
Cercis canadensis	eastern redbud	pink to lavender	10-30'	Apr-May	sun to partial shade	moist, well drained	bees	x			
Cornus alternifolia	dogwood	white	6-18′	Apr-July	sun to shade	dry to wet	bees, beetles, flies, butterflies	х			
Lindera benzoin	spicebush	yellow green	4-6'	Mar-May	sun to shade	moist	butterflies	х			
Physocarpus opulifolius	eastern ninebark	white	6-8″	May-June	sun to partial shade	dry to wet	bees, butterflies	х			
Prunus pensylvanica	pin cherry	white	25-40′	May-June	sun	dry to moist, well drained	bees	х			
Rhus aromatica	aromatic sumac	yellow green	4-6'	Apr-May	sun to partial shade	dry to moist, well drained	butterflies, bees	х			
Salix nigra	black willow	yellow green	12-50'	Apr-June	sun to shade	moist to wet	bees,	x			
Sambucus racemosa	red elderberry	white	5-7′	May-June	sun to partial shade	dry to wet	bees, beetles, flies	х			
Sassafras albidum	sassafras	yellow green	35-60'	Mar-June	sun to partial shade	dry to wet	flies	х			
Tilia americana	basswood	yellow white	80'+	Apr-June	sun to partial shade	moist, well drained	bees, flies, moths	х			
Vaccinium macrocarpon	cranberry	white to pink	1-4″	Apr-June	sun to partial shade	dry to moist, well drained	bees	х			
Viburnum prunifolium	black haw	white	5-12′	Apr-June	sun to shade	dry to moist, well drained	flies, beetles	х			
			Perer	inial Flow	/ers						
Actaea racemosa	black cohosh	white	36-60″	June-July	shade to partial sun	moist	bees, flies	х			
Aquilegia canadensis	red columbine	red with yellow	12-36″	Apr-July	partial shade to sun	moist, well drained	hummingbirds, bees	х			
Asclepias hirtella	green milkweed	green	12-48″	June-Aug	sun to partial shade	dry to wet	bees, beetles, flies, butterflies	х			
Coreopsis spp.	tickseeds	yellow	12-30″	May-Aug	sun to partial sun	moist to dry	bees, butterflies				
Erigeron spp.	daisy fleabanes	white, yellow	18-30'	May-Sept	partial sun to sun	moist to wet	bees, butterflies, moths	х			
Erythronium americanum	yellow trout lily	yellow	3-6″	Apr-June	shade	moist	bees				

				A.				S 3	
I	Botanical Name	Common Name	Color	Height	Flower Season	Sun	Soil	Visitation by Pollinators	lso a host plant. See pgs 20-21
-			P	erennial	Flowers	continued		I	
I	Eupatorium purpureum	sweet scented joe-pye- weed	pink to lavender	24-72″	July-Aug	partial shade to sun	moist to wet	bees, butterflies, moths	х
l	Gentiana alba	plain gentian	creamy white	24-36″	Aug-Oct	partial sun to sun	moist	bees	х
	Helenium autumnale	sneezeweed	yellow, brown	36-60"	July-Sept	sun to partial shade	moist to wet	bees, wasps, flies, butterflies	х
	Helianthus hirsutus	hairy sunflower	yellow	48-60″	July-Sept	sun to partial sun	moist to wet	bees, bee flies, wasps, beetles, and butterflies	х
	Heuchera americana	alumroot	yellow- green	12-24″	May-July	sun to partial shade	moist to dry	bees	
	Iris virginica var. shrevei	Shreve's iris	blue, yellow, white	12-36″	May-July	sun to partial shade	wet to moist	bees	
	Liatris spicata	blazing star	pinkish purple	24-48″	June-July	sun to partial sun	moist to wet	bees, butterflies, hummingbirds	x
	Lobellia cardinalis	cardinal flower	red	24-60″	Aug-Oct	sun to partial shade	moist to wet	bees, hummingbirds	
	Mertensia virginica	Virginia bluebells	light blue	14-20″	May-July	partial sun to shade	moist	bees, butterflies, moths, hummingbirds	х
	Monarda punctata	spotted beebalm	pinkish white	6-36″	May-Sept	sun to partial shade	moist	bees, butterflies	х
	Packera plattensis	prairie groundsel	yellow	12-24″	May-July	sun to shade	moist to wet	bees, flies, butterflies, moths	
	Penstemon pallidus	pale beardtongue	white, light violet	12-36″	May-July	sun to partial shade	moist	bees, wasps, butterflies	х
	Phlox bifida	cleft phlox	white, light blue, pink	4-12″	Apr-May	sun to partial sun	moist	bees, butterflies	
	Polemonium reptans	Jacob's ladder	light blue	10-16″	May-June	partial sun to partial shade	moist	bees, butterflies, moths	
	Rudbeckia laciniata	cutleaf coneflower	yellow, brown	20-120″	June-Sept	sun to partial shade	moist to dry	bees, butterflies, beetles, wasps	х
	Solidago speciosa	showy goldenrod	yellow	12-72″	June-Oct	sun to shade	moist to dry	bees, butterflies, beetles, wasps	
	Symphyotrichum ericoides	heath aster	white	6-36'	Aug-Oct	sun to partial sun	moist to wet	bees, butterflies, beetles, wasps	x
	Tiarella cordifolia	foamflower	white	4-14″	Apr-May	sun to shade	moist	bees, bee flies	
	Tradescantia virginiana	spiderworts	violet, purple	12-24″	Apr-July	sun to shade	moist	bees	
	Trillium flexipes	nodding wake robin	white	8-16″	Apr-May	partial sun to partial shade	moist	beetles, flies, bees	
					Vines				
	Campsis radicans	trumpet creeper	orange-red	40'+	June-Oct	sun to partial sun	dry to moist	hummingbirds, bees	Х
	Clematis virginiana	virgin's bower	white	9'	July-Aug	sun to partial sun	moist	flies, bees	
	Lonicera sempervirens	trumpet honeysuckle	orange-red, red	20'+	June-Aug	sun to partial sun	moist, well drained	hummingbirds	Х
	Parthenocissus quinquefolia	Virginia creeper	greenish white	50'+	May-June	sun to shade	any	bees	Х
	Vitis aestivalis	summer grape	greenish yellow	60'+	May-June	sun to partial sun	moist, well drained	bees	x

HABITAT HINTS FOR THE EASTERN BROADLEAF FOREST, CONTINTENTAL PROVINCE

	HABITAT REQUIREMENTS FOR BEE-POLLINATED GARDEN FLOWERS AND CROPS										
	Bumble	Digger	Lg Carpenter	Sm Carpenter	Squash/ Gourd	Leafcutter	Mason	Sweat	Plasterer	Yellow- faced	Andrenid
					FLOWER	S					
Catalpa			Х								
Catnip	х	x					x				
Clover		х									x
Columbine	х										
Cow parsley										x	
Goldenrod	х	x				х		х			
Impatiens	х										
Irises	х		Х								
Lavender	х	х	Х			Х					
Milkwort								Х			
Morning glory				Х							
Penstemon	х	x					x				
Passion flowers			Х								
Phacelia	х	x		х		х	x	х	х		х
Potentilla										x	
Rose	х		Х				x	х		x	
Salvia	х	x	Х			х	x				
Saxifrages								х		x	
Sorrel				х							
Sunflowers	х	x	Х	х		х		х	х		х
Violet								х			х
Wild Mustard		x							х		
Willow catkins									х		х
					CROPS						
Almond	х						x				х
Apple							x				
Blueberry	х	х									х
Cherry							х				х
Eggplant	х		Х					Х			
Gooseberry	х										х
Legumes	х	х				х		х			
Water melon	х							Х			
Squash/ Pumpkins/ Gourds			х		х						
Tomatoes	х	Х	х					Х			
Thyme	Х	х					x	х		x	



HABITAT AND NESTING REQUIREMENTS:



Abandoned mouse nests, other rodent burrows, upside down flower pots, under boards, and other human-made cavities. Colonies are founded by a queen in the spring and don't die out in the fall. New queens mate then and overwinter in a sort of hibernation. Bumble bees are usually active during the morning hours and forage at colder temperatures than honey bees, even flying in light rain.

Large carpenter bees:

Soft dead wood, poplar, cottonwood or willow trunks and limbs, structural timbers including redwood. Depending on the species, there may be one or two brood cycles per year. These bees can be active all day even in the hottest weather.

Digger bees:

Sandy soil, compacted soils, bank sides. Anthophorid bees (now in the Apidae) are usually active in the morning hours, but can be seen at other times.

Small carpenter bees:

Pithy stems including roses and blackberry canes. These bees are more active in the morning but can be found at other times.

Squash and Gourd bees:

Sandy soil, may nest in gardens (where pumpkins, squash and gourds are grown) or pathways. These bees are early risers and can be found in pumpkin patches before dawn. Males often sleep in the wilted flowers.

Leafcutter bees:

Pre-existing circular tunnels of various diameters in dead but sound wood created by emerging beetles, some nest in the ground. Leave dead limbs and trees to support not just pollinators but other wildlife. Leafcutter bees can be seen foraging throughout the day even in hot weather.

Mason bees:

Pre-existing tunnels, various diameters in dead wood made by emerging beetles, or human-made nesting substrates, drilled wood boards, paper soda straws inserted into cans attached to buildings. Mason bees are generally more active in the morning hours.

Sweat bees:

Bare ground, compacted soil, sunny areas not covered by vegetation. Like most bees, sweat bees forage for pollen earlier in the morning and then for nectar later.

Plasterer or cellophane bees:

Bare ground, banks or cliffs. Colletid bees can be active in the morning or later in the day.

Yellow-faced bees:

In dead stems. These bees are more active during morning hours.

Andrenid bees:

Sunny, bare ground, sand soil, under leaf litter or in soil in banksides and cliffs. These generally spring-active bees are most commonly seen on flowers during the morning when pollen and nectar resources are abundant.

"MONARCH BUTTERFLIES NEVER FAIL TO CATCH THE VISITOR'S EYE AND ALWAYS LEAD TO A TEACHABLE MOMENT."

-- LOGAN LEE, PRAIRIE SUPERVISOR MIDEWIN NATIONAL TALLGRASS PRAIRIE

A BASIC CHECKLIST

BECOME FAMILIAR WITH POLLINATORS IN YOUR LANDSCAPE.

- Watch for activity throughout the day and the seasons.
- Keep a simple notebook of when and what comes to your garden. NOTE: It is not necessary to identify each species when you first get started. Simply note if it is a bee that likes the yellow flower that blooms in the fall.
- Consult a local field guide or web site when you are ready to learn more details.

ADD NATIVE PLANTS TO ATTRACT MORE NATIVE POLLINATORS.

- 🕷 List the plants you currently have in your landscape.
- Determine when you need additional flowers to provide nectar and pollen throughout the growing season.
- Add plants that provide additional seasons of bloom, create variable heights for shelter, and attract the types of pollinators you want.
- Don't forget to include host plants that provide food and shelter for larval development.
- Contact your local native plant society or extension agent for more help.

USE POLLINATOR FRIENDLY LANDSCAPE PRACTICES TO SUPPORT THE POLLINATORS YOU ATTRACT.

- **W** Use Integrated Pest Management Practices to address pest concerns.
- Tolerate a little mess leave dead snags and leaf litter, keep areas bare for ground nesting insects, and leave some weeds that provide food for pollinators.
- Provide safe access to clean water.

NOTICE THE CHANGES THAT YOU HAVE HELPED TO CREATE!



Many books, websites, and people were consulted to gather information for this guide. Use this list as a starting point to learn more about pollinators and plants in your area.

BAILEY'S ECOREGION MAPS

USDA Forest Service http://www.fs.fed.us/land/ ecosysmgmt/ecoreg1_home.html

POLLINATION/POLLINATORS

Pollinator Partnership www.pollinator.org

Coevolution Institute www.coevolution.org

Natural Resources Conservation Service www.nrcs.usda.gov

North American Pollinator Protection Campaign www.nappc.org

USDA Forest Service www.fs.fed.us/wildflowers/pollinators/

Wild Farm Alliance www.wildfarmalliance.org

The Xerces Society www.xerces.org

Illinois Natural History Survey www.inhs.uiuc.edu

Buchmann, S.L. and G.P. Nabhan. 1997. *The Forgotten Pollinators* Island Press: Washington, DC.

Committee on the Status of Pollinators in North America. 2007. *Status of Pollinators in North America* The National Academies Press: Washington, DC.

NATIVE PLANTS

Plant Conservation Alliance www.nps.gov/plants

Seeds of Success www.nps.gov/plants/sos

Lady Bird Johnson Wildflower Center www.wildflower.org/plants/

USDA Hardiness Zone Map www.usna.usda/Hardzone/

U.S. National Arboretum www.usna.usda.gov/Hardzone/ ushzmap.html

USDA, NRCS. 2007. The PLANTS Database www.plants.usda.gov, 19 July, 2007 National Plant Data Center, Baton Rouge, LA 70874-4490 USA

NATIVE BEES

National Sustainable Information Service "Alternative Pollinators: Native Bees"

by Lane Greer, NCAT Agriculture Specialist, Published 1999, ATTRA Publication #IP126 www.attra.ncat.org/attra-pub/ nativebee.html

Agriculture Research Service Plants Attractive to Native Bees table www.ars.usda.gov/Research/docs. htm?docid=12052

BUTTERFLIES AND MOTHS

Opler, Paul A., Harry Pavulaan, Ray E. Stanford, Michael Pogue, coordinators. 2006. Butterflies and Moths of North America. Bozeman, MT: NBII Mountain Prairie Information Node. www.butterfliesandmoths.org/ (Version 07192007)

Pyle, Robert Michael. 1981. National Audubon Society Field Guide to Butterflies. Alfred A. Knopf: New York, NY.

North American Buterfly Association www.naba.org

FEEDBACK

We need your help to create better guides for other parts of North America. Please e-mail your input to **feedback@pollinator.org** or fax to **415-362-3070**.

- How will you use this guide?
- Do you find the directions clear? If not, please tell us what is unclear.
- Solution Is there any information you feel is missing from the guide?
- **%** Any other comments?

THANK YOU FOR TAKING THE TIME TO HELP!

POLLINATOR PARTNERSHIP







Plant Conservation Alliance











The second

RESEARCH AND WRITING:

ELIZABETH L. LEY STEPHEN BUCHMANN, PH.D. KATHERINE MCGUIRE LARRY STRITCH, PH.D.

EDITORIAL:

LAURIE DAVIES ADAMS LARRY STRITCH, PH.D.

PRODUCTION SUPERVISION:

KATHERINE MCGUIRE

DESIGN:

MARGUERITE MEYER

CONCEPT REVIEW:

American Farm Bureau Federation, Ron Gaskell
Bureau of Land Management, Peggy Olwell, Carol Spurrier, Mary Byrne, Mary Tisdale, Elizabeth Wooster
National Garden Association, Susanne DeJohn
Plant Conservation Alliance – Edward Fletcher, Jean Giblette, Mary Ann Lawler, Ron Smith
Smithsonian Institute, Department of Botany, Gary Krupnick, Ph.D.
USDA - CSREES, Greg Crosby, Ph.D., Leslie Gilbert, Ph.D.
USDA - Forest Service, David Pivorunas, Larry Stritch, Ph.D.
USDA - Natural Resource Conservation Service, Doug Holy, Hilda Diaz-Soltero
USDOI - US Fish and Wildlife Service, Karen Anderson, Don MacLean, Patricia DeAngelis, Ph.D.
USGS - Steve Hilburger, Elizabeth Sellers

PHOTO CONTRIBUTERS:

Tim Dunne, Lara Roketenetz

ILLUSTRATIONS:

Carolyn Vibbert

For a copy of this brochure, or for another region, visit www.pollinator.org

The Pollinator PartnershipTM/North American Pollinator Protection Campaign

423 Washington St., 5th Floor, San Francisco, CA 94111 – 415-362-1137 www.pollinator.org 🔅 www.nappc.org