

COMMUNITY SURVEY FOR LAKE BLUFF SCHOOL DISTRICT 65

JANUARY 16, 2018 PRESENTATION

aQity Research & Insights

Evanston, IL





Research Methods

- Research findings based on a community survey with n=379 households in Lake Bluff SD 65 boundaries. SD 65 questions were part of a larger survey which included questions for the Village and Lake Bluff Park District (research co-sponsors).
- > Data collection: October 14 and November 16, 2017. Response rate was 12.3%.
- Residents were given several response options (mail questionnaire, online survey, and phone interview).



- Sample of survey respondents was weighted to match 2016 US Census data for Lake Bluff and Knollwood (by region, gender, age, ethnicity, and percentage of households with children).
- \triangleright Assuming no sample bias, the margin of error is +/- 5.0% (at the 95% confidence level).





Methods: Sample Demographics

(weighted to reflect US Census data for Lake Bluff and Knollwood)

Gender*		
Male	47%	
Female	53%	

Age*	
Under 35	7%
35-44	18%
45-54	23%
55-64	23%
65+	29%
Mean (years)	55

Children in Household*		
Yes	38%	
No	62%	
No	62%	

Children in District 65	
Yes	23%
No	77%

Length of Residence in Area	
Less than 6 years	20%
6-14 years	21%
15-24 years	24%
25+ years	36%
Mean (years)	21

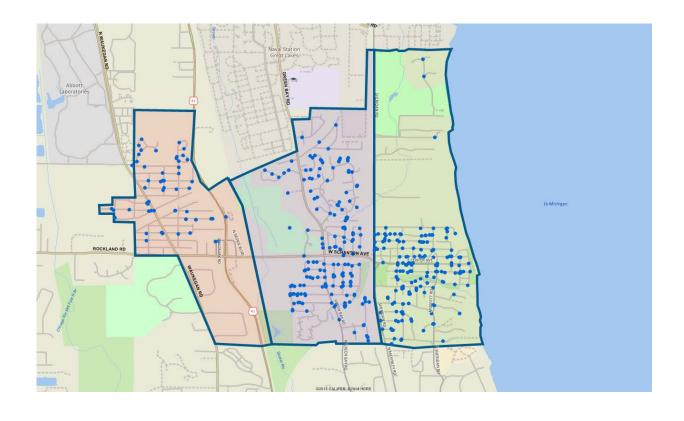
Ethnicity*	
White	93%
Non-White	7%





Methods: Regional Distribution of Survey Respondents

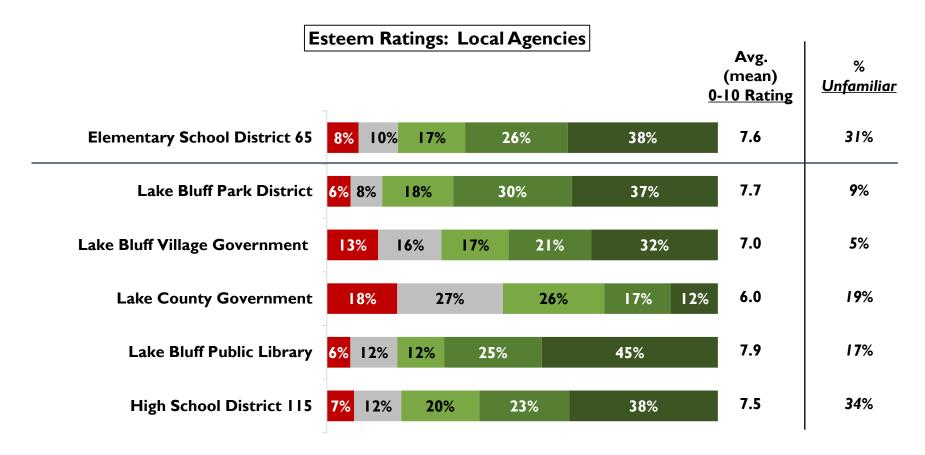
Regions*	
West	26%
Central	46%
East	28%







Residents give District 65 very strong esteem ratings overall.

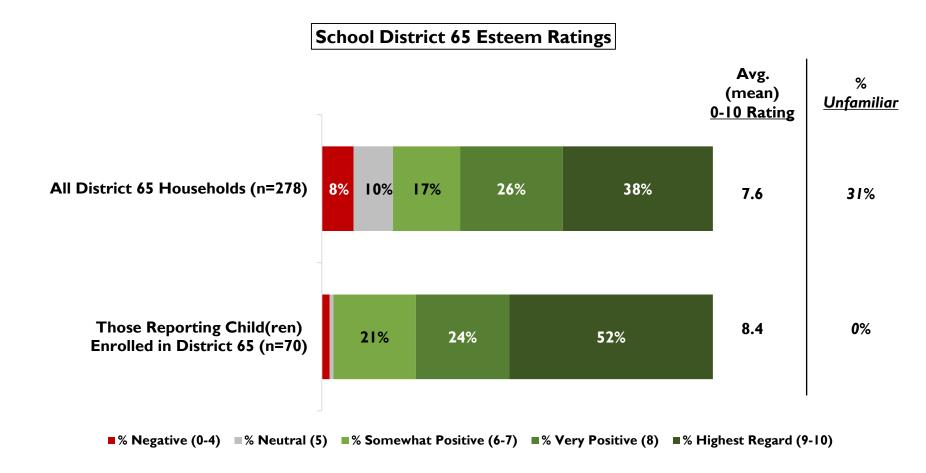


■% Negative (0-4) ■% Neutral (5) ■% Somewhat Positive (6-7) ■% Very Positive (8) ■% Highest Regard (9-10)





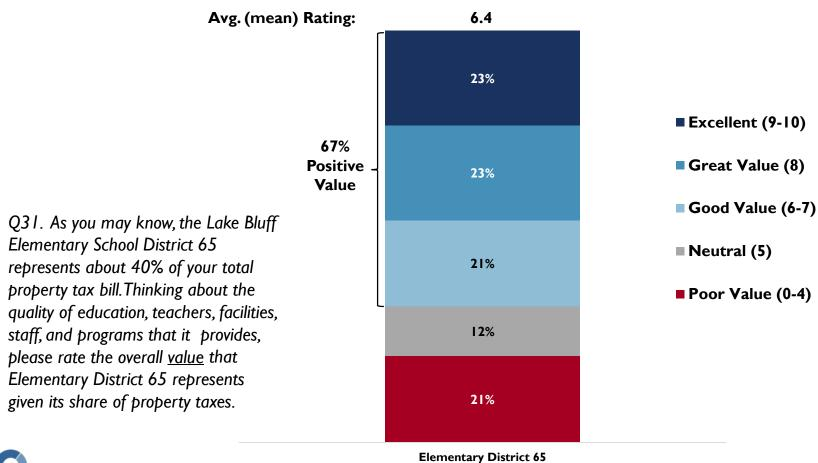
Parents of current District 65 students are especially favorable toward the District.





When informed that 40% of their property taxes go to District 65 Schools, residents feel it represents a fairly good overall value.

Perceived Value of D65 Relative to Property Tax Share



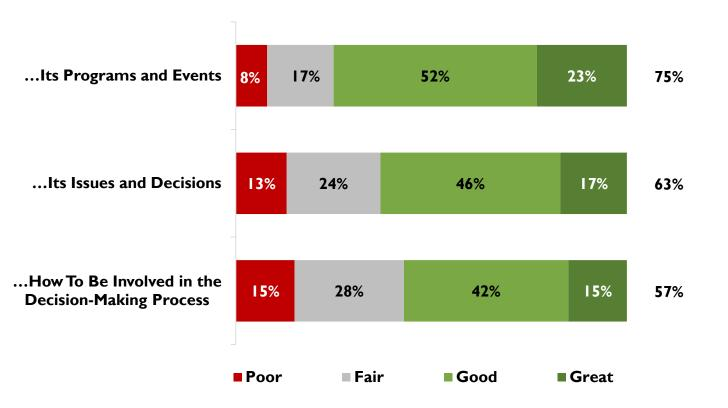




School District 65 receives positive grades on its effectiveness in informing residents of its events and decisions on key issues.

School District 65 Ratings: Informing Residents on Various Topics

% Good/Great

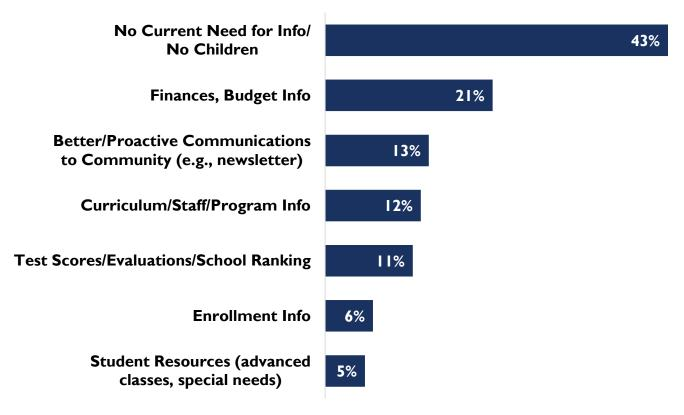






Those with information requests for District 65 most often seek to understand its finances and budget.

Top Information Needs from School District 65 (n=159 providing answers, top multiple open-ended responses)

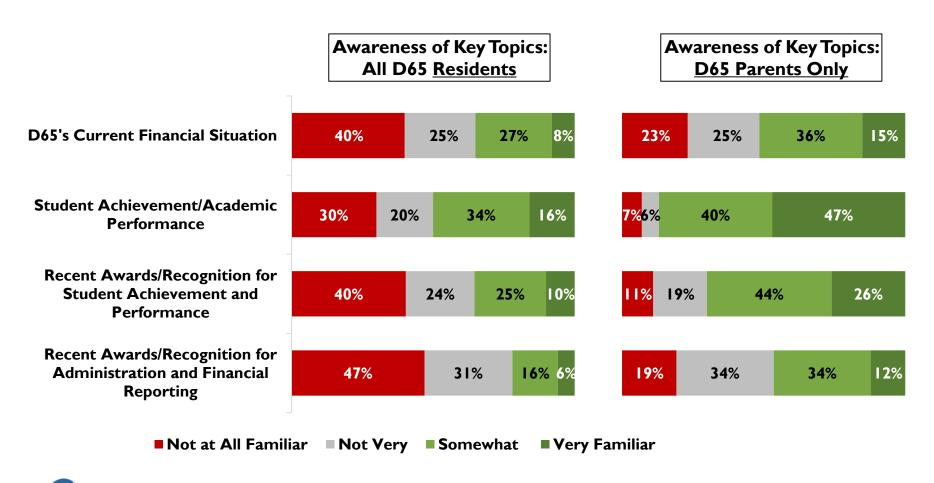


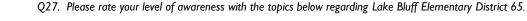




aQityresearch

Most District residents are unaware of key D65 topics, especially those pertaining to finances and recent student and admin recognition.

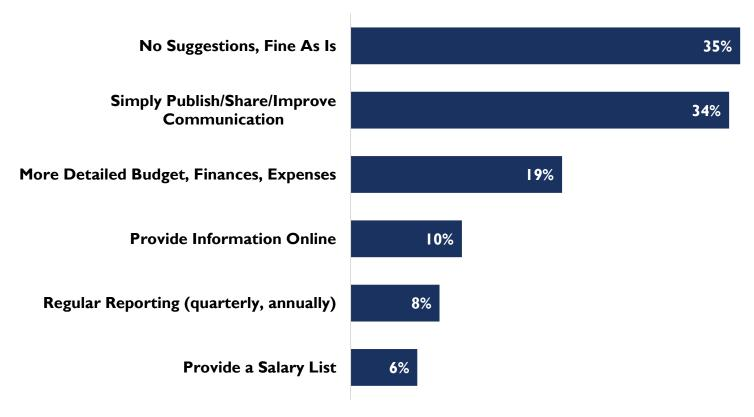






Regarding improved communications and transparency of District 65 finances, residents offer a wide range of suggestions.

Suggestions for Greater D65 Financial Transparency (n=126 providing answers, top multiple open-ended responses)

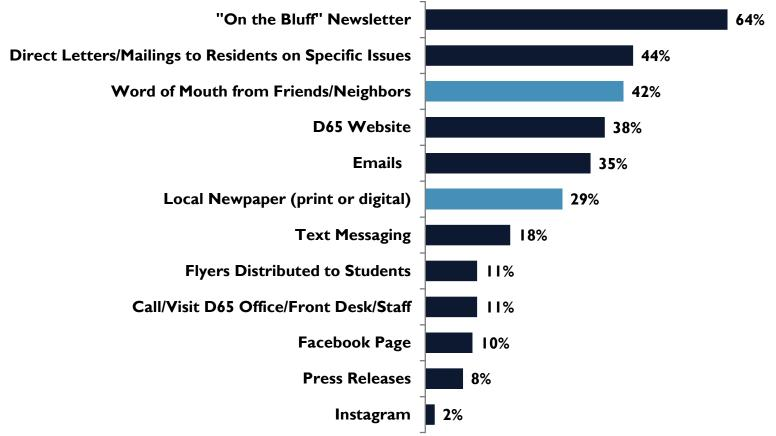






Nearly half of local residents look to "On The Bluff" for D65 information.

Most Used Current Sources for D65 Information (n=286 responding)

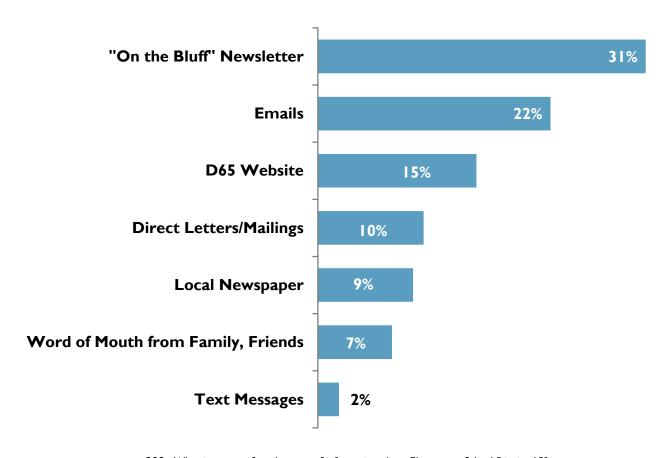






In terms of <u>preferred</u> information sources about District 65, residents rely on three main channels.

Preferred Sources for D65 Information

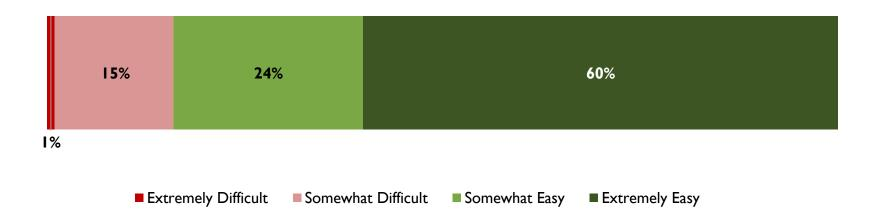






Among those familiar with the District website (mostly D65 parents), most find it to be very user-friendly.

D65 Website: Overall Ease of Use (n=92 who responded)

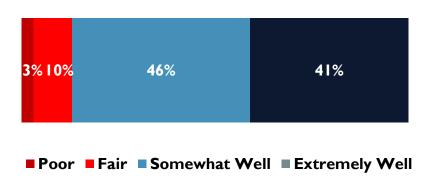




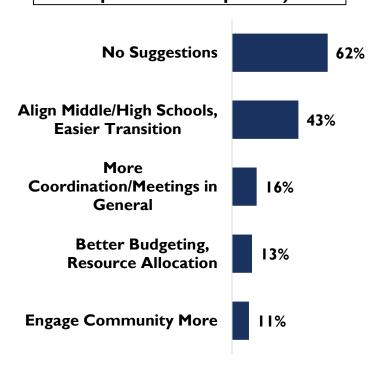


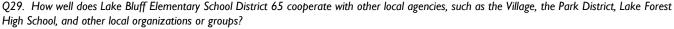
Most residents (63%) are not familiar with the degree to which D65 cooperates/coordinates with other local agencies.

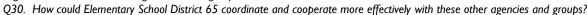
How Well Does D65 Cooperate With Other Agencies? (n=128 responding)



Suggestions for Greater D65
Cooperation (n=46 responding, top open-ended responses)









Property taxes (and ultimately the cost to live in Lake Bluff) dominate as the top issue facing D65 residents.

Most Important Local Issue/Problem Facing Lake Bluff Residents (multiple open-ended responses)

